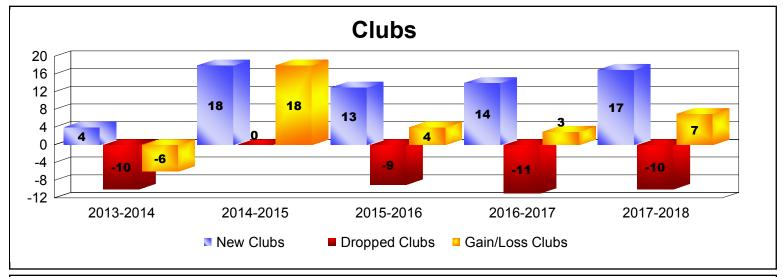
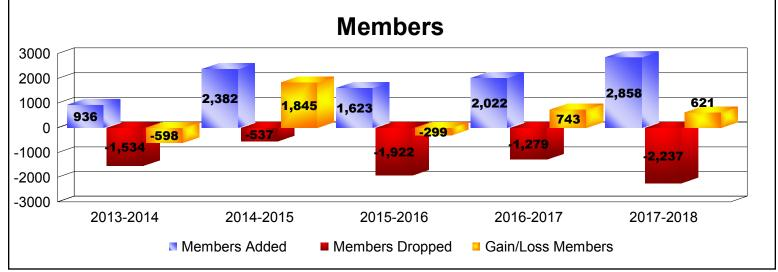
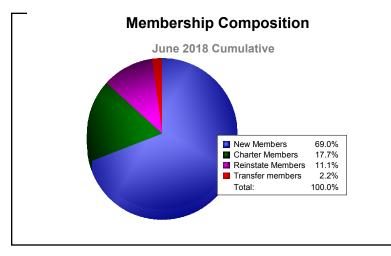
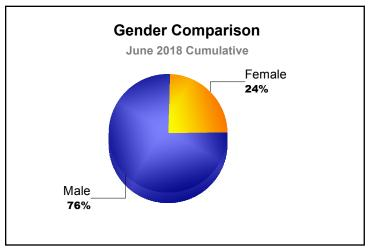
District 324B3 As of June 2018 Cumulative

| Year | New Clubs | Dropped Clubs | Gain/ Loss Clubs | New Members | Charter Members | Reinstate Members | Transfer Members | Total Member Added | Total Members Dropped | Gain/ Loss Members |
|-----------|--------------|------------------|------------------------|----------------|--------------------|----------------------|---------------------|--------------------------|-----------------------------|--------------------------|
| 2013-2014 | 4 | -10 | -6 | 594 | 181 | 148 | 13 | 936 | -1534 | -598 |
| 2014-2015 | 18 | 0 | 18 | 1587 | 579 | 183 | 33 | 2382 | -537 | 1845 |
| 2015-2016 | 13 | -9 | 4 | 991 | 436 | 150 | 46 | 1623 | -1922 | -299 |
| 2016-2017 | 14 | -11 | 3 | 1502 | 365 | 125 | 30 | 2022 | -1279 | 743 |
| 2017-2018 | 17 | -10 | 7 | 1973 | 507 | 316 | 62 | 2858 | -2237 | 621 |
| Average | 13 | -8 | 5 | 1329 | 414 | 184 | 37 | 1964 | -1502 | 462 |









MBR0065 Page 1 of 1 8/27/2018 9:23:34AM